# 2-Rectangle Block: Individual Blocks

Finished size: 38" x 44"

#### **Kit contains**

30 - 3 ½" x 6 ½" piece A

30 - 3 ½" x 6 ½" piece B

4 - 1 ½" x WOF for inner border

4 - 3 ½" x WOF for outer border

### Instructions

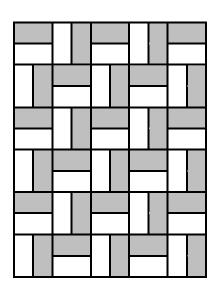
Sew piece A to piece B to form block.

А

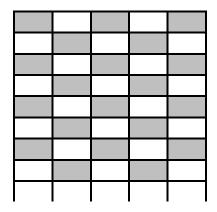
Each block will be 6 ½" square, unfinished

В

Lay out blocks 5 x 6, rotating every other block, like a Rail Fence, or flip every other block, and sew together.



or



Attach inner borders, then outer borders.

## 2-Rectangle Block: Strip Piecing

Finished size: 38" x 44"

### **Kit contains**

5 - 3 ½" x WOF piece A 4 - 1 ½" x WOF for inner border 4 - 3 ½" x WOF for outer 1

### **Instructions**

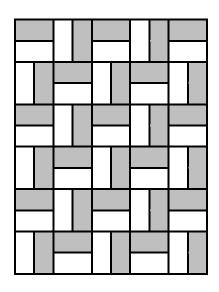
Sew 5 strip sets: sew strip A to strip B.

Α				
В	)   	)   		

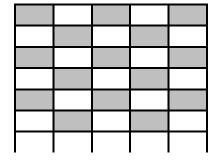
Cut into 6 ½" blocks.



Lay out blocks 5 x 6, rotating every other block, like a Rail Fence, or flip every other block, and sew together.



or



Attach inner borders, then outer borders.