Modified Rail Fence: Individual Blocks

Finished size: 38" x 38"

Kit contains

25 - 4 ½" x 6 ½" piece A

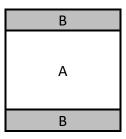
50 - 1 ½" x 6 ½" piece B

4 - 1 ½" x WOF for inner border

4 - 3 ½" x WOF for outer border

Instructions

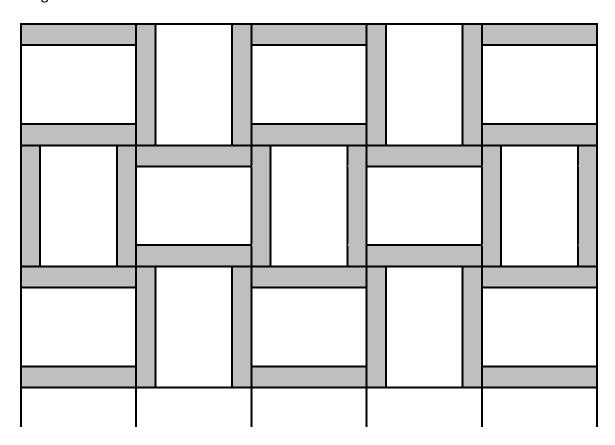
Sew a B to either side of A to form block.



Each block will be 6 1/2" square, unfinished

Lay out blocks 5 x 5, rotating every other block.

Sew together.



Attach inner borders, then outer borders.

Modified Rail Fence: Strip Piecing

Finished size: 38" x 38"

Kit contains

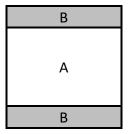
 $5 - 4 \frac{1}{2}$ x WOF for piece A $4 - 1 \frac{1}{2}$ x WOF for inner border $10 - 1 \frac{1}{2}$ x WOF for piece B $4 - 3 \frac{1}{2}$ x WOF for outer border

Instructions

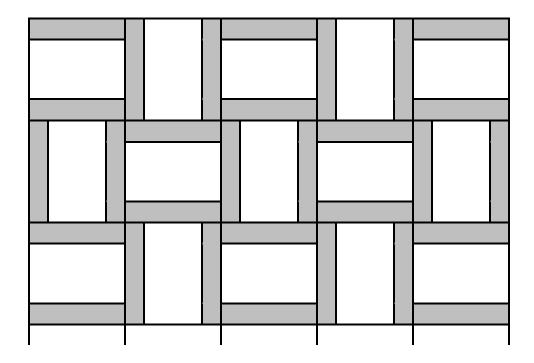
Sew strips of B to either side of A.

В				
	- - 	- 	- 1 1 1	
Α	 	 	 	
			! !	
В				

Cut into 6 ½" blocks.



Lay out blocks 5 x 5, rotating every other block, and sew together.



Attach inner borders, then outer borders.