Squares and Stripes

Finished size: 38" x 38"

Kit contains


 $6 - 2 \frac{1}{2}$ " x WOF for outer stripes (A) $4 - 1 \frac{1}{2}$ " x WOF for inner border $3 - 2 \frac{1}{2}$ " x WOF for inner stripes (B) $4 - 3 \frac{1}{2}$ " x WOF for outer border

12 - 6 ½" squares

Instructions

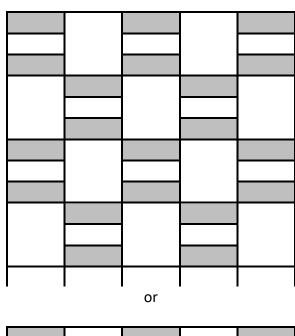
Sew 3 strip sets for striped blocks.

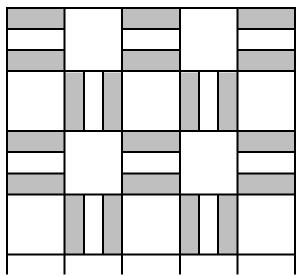
Cut into 6 ½" blocks to make 13 blocks



B A B

Lay out blocks 5 x 5, alternating striped blocks and squares, and sew together.





Attach inner borders, then outer borders.